



#### **QUIET, COMFORTABLE CONTROL**

A wide, cloth-trimmed, air-ride seat ensures every operator stays comfortable even after extended spraying hours. Luxury details like footpegs on the steering column, auto climate control, Bluetooth and XM radio, push-button engine start and backlit, dimmable switches add up to major comfort. The mutlifunction handle puts all critical controls at your fingertips while the armrest console moves with you.

#### **PANORAMIC VISIBILITY**

From the newly designed cab, you'll appreciate the expansive view of the field and the full width of the boom thanks to the full height windshield and large wrap-around side windows.

#### LUXURY CAB OPTION INCLUDES:

- Heated and ventilated leather seat with self-adjusting air suspension, height adjustment and power lumbar
- 12-volt cooler under the leather instructional seat
- · Leather-wrapped steering wheel
- Rear camera
- Auto on/off headlights
- Integrated self-charging flash light
- 110-volt power outlet

## **DESIGNED FOR YOUR CO**






## **MFORT & PRODUCTIVITY**



#### **STAY REFRESHED ON THE HOTTEST DAYS**


The Automatic Temperature Control (ATC) system comes as standard equipment. Choose the Luxury cab and a refreshing drink is only an arm's length away in the integrated cooler under the instructor seat.

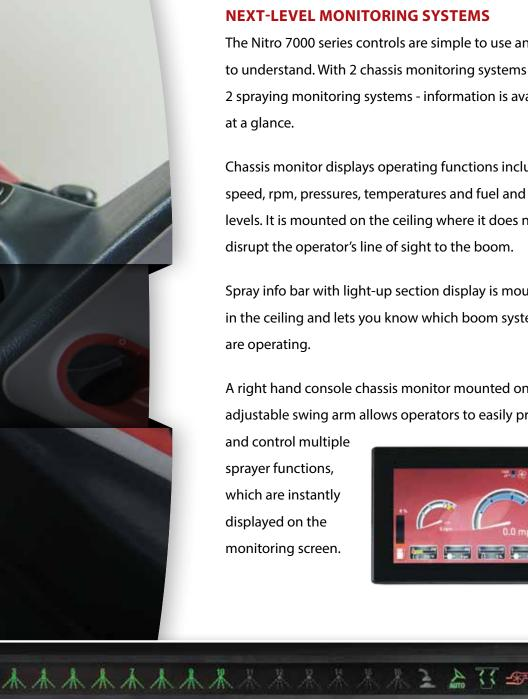




(1)

## MAKE ADJUSTMENTS CONVENIENTLY RIGHT FROM THE CAB





#### NEXT-LEVEL MONITORING SYSTEMS

The Nitro 7000 series controls are simple to use and easy to understand. With 2 chassis monitoring systems and 2 spraying monitoring systems - information is available at a glance.

Chassis monitor displays operating functions including speed, rpm, pressures, temperatures and fuel and DEF levels. It is mounted on the ceiling where it does not disrupt the operator's line of sight to the boom.

Spray info bar with light-up section display is mounted in the ceiling and lets you know which boom systems are operating.

A right hand console chassis monitor mounted on an adjustable swing arm allows operators to easily program

and control multiple sprayer functions, which are instantly displayed on the monitoring screen.



#### FIELD COMPUTERS

You can choose either a CNH SprayView or the Raven Viper 4+ field computer that is factory installed. Or if you prefer you can have your dealer install a Trimble, Ag Leader or John Deere field computer. The Field Computer is mounted to a swing arm so operators can position it exactly where they want it.





#### **REVOLUTIONARY PROPULSION SYSTEM**

The new Miller Nitro 7000 series features an innovative hydrostatic Danfoss pump system with electronically controlled variable displacement piston drive motors and seamlessly integrated Fairfield Torque-Hub<sup>®</sup> planetary final drives for the optimum drive performance.

#### **NEW PLANETARY FINAL DRIVES**

The new Torque-Hub<sup>®</sup> planetary final drives deliver high torque and long life, designed to optimize the performance of the Nitro 7000 series.

#### **GREATER TORQUE AT ALL SPEEDS**

The new wheel motors provide greater torque at all speeds. From starting out at a standstill and right up to full transport speed, the wheel motors will have the benefit of full torque at all times.

#### **ELECTRONIC CONTROL**

The Electronic Controller is fast and responsive, and communicates with the sprayer CANbus network in a seamless integration.

#### **INTEGRATED SPEED LIMITING**

The new Integrated Speed Limiting (ISL) feature allows for hydrostatic braking without over-speeding the engine, while working in concert with active wet disc service brakes in each drive hub for outstanding stopping power and operator control.

#### **TRACTION CONTROL**

Handle the most challenging field conditions such as mud or soft ground without worry. Each wheel motor's speed sensor directly communicates with the electronic controller to automatically sense slippage and prevent wheels from turning faster or spinning out. The traction control system is normally engaged all the time but the operator can limit it if they prefer.

#### 4 PROGRAMMABLE SPEED RANGES

The operator is able to set 4 pre-programmed customized speed ranges, with each allowing full travel of the joystick. Common examples may include a slow creep range up to 5 mph for maneuvering in tight places, two working field ranges, and a road transport range.





### **GREATER T** A drive system



## **ORQUE + TRACTION CONTROL optimized** for the new NITRO 7000 series!



#### **POWER WHEN YOU NEED IT**

The Nitro 7000 series sprayers are powered by our own proven, reliable FPT® Tier 4B turbo diesel engines.

7310 6.7 285 310   7370 8.7 328 369	Model	Liter	HP	Peak HP
7370 8.7 328 369	7310	6.7	285	310
	7370	8.7	328	369
7410 8.7 382 412	7410	8.7	382	412

#### **CRUISE CONTROL**

The NITRO 7000 series Cruise Control maintains a set speed by automatically adjusting the wheel motor displacement with a simple joystick setting – no buttons to press.

#### **ANTI-STALL FEATURE**

The Electronic Control System is integrated into the Engine Control Module to automatically change the hydrostatic control system in the event of a great drop in engine rpm, returning to normal operation when the sprayer is through the problem spot.

#### **TIRE/RIM OPTIONS**

Nitro sprayers offer a wide variety of tire and rim options to fit your needs. The IF and VF versions offer a larger foot print, high load caring capacities and a smoother ride at lower air pressures.

Tire Size	Nitro 7310	Nitro 7370 and 7410
Goodyear IF 320/90 R50 161	Х	
Goodyear IF 380/90 R46 168	Х	
Michelin VF 380/90 R46 173	Х	
Goodyear IF 380/90 R50 170	Х	Х
Michelin VF 380/90 R50 175	Х	Х
Firestone IF 380/105 R50 177		Х
Michelin VF 420/95 R50 177		Х
Goodyear 480/80 R42 166	Х	Х
Goodyear IF 520/85 R42 170	Х	Х
Goodyear 650/75 R42 170	Х	Х

### **NITRO 7310**

### **IT'S ALL ABOUT THE BOOM**

Increase your productivity with the Nitro 7310. It's front boom design gives a clear view of the boom, spray nozzles, and the field to confidently cover ground faster.

The ultra-quiet cab offers operators maximum comfort, control and convenience.

Miller gives you choices of either a MonoBeam boom up to 120 feet wide or a Truss boom up to 135 feet wide to match your needs and increase your productivity.



# **ENGINEERED TO H**



## ELP YOU DO MORE





Highest ground clearance on the market! An industry leading 78 inches of ground clearance allows for late-stage application. Easily lower the overall height down to 153 inches (12.75 ft.) from the operator's seat for truck transport.

Lighter overall weight than previous models means less soil compaction and a better horsepower-to-weight- ratio.

Even weight distribution provides balance, with near equal load on each tire to maximize power to the ground while minimizing compaction.

#### **EFFORTLESS OPERATION**

- Choose from either 210- or 300-gpm capacity product pumps. The 300-gpm option features ForceSeal technology which provides better protection against dry running time.
- Planetary drive system is electronically controlled and provides a long list of new features like full-time traction control, cruise control, anti-stall, integrated speed limiting and four driver-programmable speed settings.
- 35-mph road speed with four-wheel dynamic braking.
- Maximize power and minimize fuel consumption thanks to the FPT 6.7L, 310 HP turbocharged and aftercooled engine.
- Variable speed hydraulic-driven cooling fan runs only as fast as it needs to, saving horsepower and fuel while reducing noise.











Engine and hydraulic service checkpoints are easy to access from the walkway by the engine compartment.

Tight turning radius provides excellent maneuverability. Four-wheel steer is a great option that aligns front and rear wheel tracks for reduced crop damage and compaction at headlands. When engaged, it gives you a short 13.5-foot turning radius.



#### INTELLISPRAY<sup>™</sup> NOZZLE CONTROL SYSTEM

The IntelliSpray<sup>™</sup> pulse width modulation (PWM) system maintains a constant pressure at the spray tips to ensure a proper droplet size at varying spraying speeds. Also includes turn compensation, variable rate on up to 8 nozzles and instant on/off. The boom nozzles are divided into 36 virtual sections or you can take the next step and unlock individual nozzle control. Individual nozzle control requires a Raven Viper 4+ field computer.

### NITRO 7370 AND 7410


When you have a lot of acres to cover in a short period of time the Nitro models 7370 and 7410 are the answer.

With large tank sizes of either 1200, 1400 or 1600 gallons, Booms widths 90 to 135 feet and horsepower of either 369 or 412, acres will fly by quickly.

Do you require pin point accuracy? We have you covered.

#### SPRAY-AIR™

The patented Spray-Air nozzle atomizes droplets to your



selected size and drives the spray deep into dense canopies. With the Dial-A-Drop<sup>™</sup> control, Spray-Air

optimizes droplet size for every application without being impacted by speed or pressure changes. Additional Spray-Air benefits include: incredibly low water volume chemical rate usage, superior canopy penetration and coverage, and universal pesticide compatibility.

#### INTELLISPRAY<sup>™</sup> NOZZLE CONTROL SYSTEM

The IntelliSpray<sup>™</sup> pulse width modulation (PWM) system maintains a constant pressure at the spray tips to ensure a proper droplet size at varying spraying speeds. Also



includes turn compensation, variable rate on up to 8 nozzles and instant on/off. The boom nozzles are divided into 36 virtual sections or you can take the next step and

unlock individual nozzle control. Individual nozzle control requires a Raven Viper 4+ field computer.



Major components carefully placed, so weight distribution is within 4% of 50-50 balance during spraying. Powerful, efficient FPT Tier 4B engines provide not just power, but peace of mind, too. Single-pass cooling system for better efficiency, cooler air flow and easy cleaning.

2

#### **TURN ON A DIME**

4-wheel steer option — the ultimate in maneuverability



With the 4-wheel steer option, you'll have the tightest turning radius in the business. With front and rear wheels following the same track, crop damage is minimized and headland turning is a snap.



Turning radius with 4 wheel steer

- In 2 wheel steer 21'
- In 4 wheel steer 15'

3

Planetary Drive system on the 7000 series includes: Electronic Transmission Control, Traction Control, Cruise Control and Engine Overspeed Protection

## **MILLER INJECTION TOOLBAR**

#### FEED YOUR CORN - WHERE AND WHEN IT NEEDS IT MOST

The Miller Injection Toolbar applies liquid fertilizer between the corn rows and into the soil root zones. It fuels corn growth by applying liquid nitrogen just before maximum uptake and during critical growth periods prior to tasseling.

#### **NO CROP BURNING**

Miller NITRO 7430

Unlike broadcasting liquid or dry fertilizer or applying NH<sub>3</sub>, the Injection Toolbar incorporates liquid N into the soil to prevent crop burning.

#### **MINIMIZE FERTILIZER LOSS - MANAGE INPUT COSTS**

Without sufficient rainfall, 30% of liquid fertilizer may be lost within two weeks of application. With the Injection Toolbar, you can adjust application rates in favorable growing conditions or avoid wasting expensive fertilizer in poor conditions.

### ACCURATE DUAL FERTILIZER APPLICATION THAT SAVES TIME AND MINIMIZES COSTS

#### **EASY ON AND OFF - PERFECT FOR SPLIT APPLICATION**

The NutraBoss system utilizes a single point hookup on the sprayer boom for fast conversions and minimal cost. Small mounting brackets remain on the boom after the drops are removed, so it's easy to attach and remove them as needed. It's ideal for split applications of nitrogen which enhances nutrient efficiency and yields, and reduces the loss of nutrients due to volatilization or leaching.

#### LIGHTWEIGHT AND RUGGED CONSTRUCTION

NutraBoss components are constructed of stainless steel for corrosion resistance and long life. Each unit weighs only nine pounds, so there is little weight or fatigue on the boom, allowing for widths up to 120 feet.

#### **MOVES EASILY THROUGH CROPS**

The double jointed placement tool design moves easily through the crop canopy so you can use the system at different stages of crop growth.

#### PLACE NUTRIENTS CLOSER TO THE ROOT ZONE

The dual tube distribution provides more accurate product flow. Nutrient liquid is placed on either side of the plant. closer to the root zone, where it can be readily absorbed by plants.

#### **GOOD FOR YOU AND YOUR CROPS**

The NutraBoss system allows you to easily and economically apply fertilizer when your crop is in need of nutrients, and places it exactly where it will do the most good - near the plant at the root zone.



## **NUTRABOSS** Fertilizer Applicator



Models >	NITRO				
Specs 🔻	7310	7370	7410		
Deluxe SprayView Cab	Ultra-Quiet, variable speed pressurization, charcoal filtration with recirculation filter, AM/FM/WX w/cd radio, 4 speakers and remote controls, 2 way tilt/telescoping steering column, sun visor and auto temperature controls. Cloth air ride seat and instructional seat. 2 Miller systems monitors, spray indicator light bar and adjustable monitor mounts. The 7370 and 7410 have an air ride cab suspension.				
Luxury SprayView Cab	All Deluxe cab features PLUS Grammer Evolution leather trimmed seat, heated and vented with self-adjusting air ride suspension, leather trimmed instructional seat, leather wrapped steering wheel, X-Grip for cell phone. Rear view camera, auto on/off head lights, integrated self-charging flash light, 110 volt power outlet and a 12 volt cooler under the instructional seat.				
FPT Engine	6.7 Liter NEF 6	8.7 Liter Cursor 9	8.7 Liter Cursor 9		
Horsepower / Peak	285 / 310	328 / 369	382 / 412		
Fuel Tank / DEF Tank	150 Gallon (568 L) / 24 gallon (91 L)				
Cooling System	Efficient single pass "stacked bottom to top" (not layered front to back) hydraulically driven variable speed fan with reversing option.				
Alternator / Batteries	200 amp / 3 heavy duty – 1000 cca batteries – one for all electronics and 2 for starting				
Transmission	Torq-Trac Hydrostatic Drive / Single Danfoss 165 cc drive pump	Torq-Trac Hydrostatic Drive / Twin Danfoss 130 cc drive pumps	Torq-Trac Hydrostatic Drive / Twin Danfoss 147 cc drive pumps		
Final Drives	Danfoss H1 Series 80 cc Drive Motors / Fairfield C0 17 Torque Hubs	Danfoss H1 Series 110 cc Drive Motors / Fairfield CO 26 Torque Hubs	Danfoss H1 Series 110 cc Drive Motors / Fairfield CO 26 Torque Hubs		
Travel Speeds	0 – 35 mph (0 – 56 kph)	0 – 32 mph (0 – 51 kph)	0-32 mph (0-51 kph)		
Steering	Hydrostatic with 2 steering cylinders. No tie rods.	Hydrostatic with 2 steering cylinders. No tie rods.	Hydrostatic with 2 steering cylinders. No tie rods.		
2 – Wheel Steering	18' (5.5 m) Turning Radius	15' (4.5 m) Turning Radius	15' (4.5 m) Turning Radius		
Optional 4 – Wheel Steering	2 Wheel Steer Mode - 18' (5.5 m) / 4 Wheel Steer Mode $$ - 13.5' (4.1 m)	2 Wheel Steer Mode - 21' (6.4 m) / 4 Wheel Steer Mode $$ - 15' (4.5 m)	2 Wheel Steer Mode - 21' (6.4 m) / 4 Wheel Steer Mode $$ - 15' (4.5 m)		
Tread Width	Based on 380 tires	Based on 380 tires	Based on 380 tires		
Fixed Axle	120″ (305 cm)	Not Available	Not Available		
Adjustable Axle (Hydraulic)	120 to 160" (305 to 406 cm)	120 to 160" (305 to 406 cm)	120 to 160" (305 to 406 cm)		
HydraLink <sup>™</sup> Suspension	4 wheel independent, full suspension travel of 20" (51 cm), hydraulic leveling/shock absorbers, auto leveling for each leg. The 7310 has in cab suspension height control standard.				
Crop Clearance	72 to 78" (182.88 to 198.12 cm)	74 or 76" (188 or 193 cm) depending upon tire size	74 or 76" (188 or 193 cm) depending upon tire size		
Product Tank Options / Stainless Steel	1000 or 1200 gallons (3785 or 4542 L)	1200, 1400 or 1600 gallons (4542, 5300 or 6056 L)	1200, 1400 or 1600 gallons (4542, 5300 or 6056 L)		
Rinse system	150 gallon (568 L) poly tank with 2" (5.08 cm) quick fill. Electric standard / Auto Rinse optional				
Product Pump Standard	Hypro 9306C — 210 gpm @ 80 psi (795 L/min @ 5.5 bar) capacity at pump				
Product Pump Optional	Hypro 9307CWS — 300 gpm @ 80 psi (1135 L/min @ 5.5 bar) capacity at pump				
Foam Marker Option	Injection System – uses water from rinse tank – in cab controls – 3 gallon (11.3 L) foam concentrate tank				
MonoBeam Boom Options	90/60, 100/60 or 120/70 feet (27/18, 30/18 or 36/21 m)				
Truss Boom Options	120/73, 132/73 or 135/73 feet ( 36/22, 40/22 or 41/22 m)				
Boom Travel - MonoBeam	17 to 117" (43.2 to 297.2 cm)	22 to 118" (56 to 300 cm)	22 to 118" (56 to 300 cm)		
Boom Travel - Truss	25 to 125" (63.5 to 317.5 cm)	30 to 126" (76.2 to 320.04 cm)	30 to 126" (76.2 to 320.04 cm)		
IntelliSpray	Optional – available for 15" or 20" (38.10 or 50.80 cm) nozzle spacing				
Field Computer Options	CNH SprayView, Raven Viper 4+ and No Controller Option for use with Ag Leader, Trimble and John Deere ISObus Platform				
Wheel Base	148 to 153" (375.92 to 388.62)	177″ (450 cm)	177″ (450 cm)		
Dimensions (Shipping) - Dimensions can vary depending upon options	Height: 12.9′ (3.68 m) / MonoBeam W: 13.6′ (4.14 m) MonoBeam L: 33′ (10.05 m) / Truss W: 15.3′ (4.66 m) / Truss L: 34.6′ (10.54 m)	Height: 12.9′ (3.68 m) / MonoBeam W: 12.1′ (3.69 m) MonoBeam L: 33′ (10.05 m) / Truss W: 14.5′ (4.42 m) / Truss L: 34.6′ (10.54 m)	Height: 12.9′ (3.68 m) / MonoBeam W: 12.1′ (3.69 m) MonoBeam L: 33′ (10.05 m) / Truss W: 14.5′ (4.42 m) / Truss L: 34.6′ (10.54 m)		



www.millerstn.com NH31737021M • 0818 • OTP • PRINTED IN U.S.A

Design, materials and/or specifications are subject to change without notice and without liability therefor. Specifications are applicable to units sold in Canada, the United States, its territories and possessions, and may vary outside these areas.

© 2018 CNH Industrial America LLC. All rights reserved. Miller is a trademark registered in the United States and many other countries, owned by or licensed to CNH Industrial N.V., its subsidiaries or affiliates. Any trademarks referred to herein, in association with goods and/or services of companies, other than owned by or licensed to CNH Industrial N.V., its subsidiaries or affiliates, are the property of those respective companies.